Quran Kareem Associations Endowment Fund

Month Ending December 2024





OBJECTIVE

Encouraging voluntary participation in non-profit developmental investment and effective contribution under the concept of social solidarity, to participate in supporting Quran Kareem memorizing Associations across the Kingdom of Saudi Arabia by developing and investing their assets in the fund to enhance their value and grow its endowed capital, in a way that benefits members of society, by providing Quran Kareem teaching and memorizing services and educational institutions and programs for all

PERFORMANCE (TABLE)

Track Record	1 Year	3 Years	5 Years	10 Years	Since Inception
Positive Performance (Months)	5.00	-	-	-	9.00
Outperformance Against Benchmark (Months)	6.00	-	-	-	10.00
Short-term Return (%)	1 Month	3 Months	6 Months	QTD	YTD
Fund	1.75	0.89	5.27	0.89	3.26
Benchmark	0.86	-0.12	2.68	-0.12	0.96
Calendar Returns (%)	2019	2020	2021	2022	2023
Fund	-	-	-	-	-
Benchmark	-	-	-	-	-
Cumulative Returns (%)	1 Year	3 Years	5 Years	10 Years	Since Inception
Fund	3.26	-	-	-	7.28
Benchmark	0.96	-	-	-	2.66
Annualized Returns (%p.a.)	1 Year	3 Years	5 Years	10 Years	Since Inception
Fund	3.26	-	-	-	4.58
Benchmark	0.96	-	-	-	1.68

FEATURES

Fund Type Open Ended Fund **Fund Domicile** Saudi Arabia Risk Level High Inception Date August 2023 Inception Price SAR 1 Per Unit **Fund Currency** Saudi Rival Benchmark Composite Index Subscription Fee Nil 0.40% Annually Management Fee Performance Fee Nil Minimum Subscription SAR 1 SAR 1 Minimum Additional Subscription Minimum Redemption SAR -Daily - Sunday to Thursday Valuation Frequency & Days Cut-Off Time & Day Before 5 PM - Prior to Dealing Day Announcement & Payment Day Following the Dealing Day Trade Execution T + 2 (Third Business Day) Fund Manager Al Rajhi Capital

LATEST AWARDS AND RANKINGS (AS AT 31 December 2024)



Custodian





AlBilad Investment Company

clientservices@albilad-capital.com

DISCLAIMER

Al Rajhi Capital is an Authorized Person under the APR with license number37-07068 granted by the CMA. Past performance is neither an indication nor a guarantee of future returns. The value of units and income from them can go up or down; investors may receive less than what they have originally invested. Additionally, fees charged on funds and currency exchange rates may have additional adverse effects. Investors should consider their individual and financial situation prior to entering into a specific product/fund and should seek advice from investment and legal professionals. Detailed and specific information related to the product is provided in the terms and conditions applicable to the fund which should be read and understood prior to entering into it.

PRICE INFORMATION (End of December 2024)

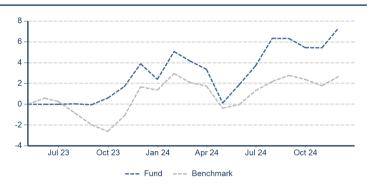
 Net Asset Value Per Unit
 SAR
 1.0290
 ▼

 Change (MoM)
 SAR
 -0.0168
 1.75 %

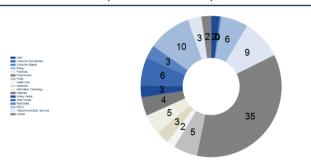
 Total Fund Units
 33,577,516

 Total Net Assets
 SAR
 34,551,264.29

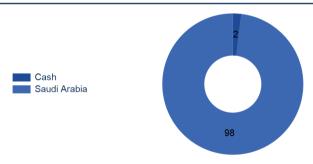
PERFORMANCE (CHART)



SECTOR BREAKDOWN (%TOTAL NET ASSETS)



GEOGRAPHICAL BREAKDOWN (%Total Net Assets)



STASTICAL ANALYSIS

Performance (Annualized)	1 Year	3 Years	5 Years	10 Years	Since Inception
Excess Returns (%)	2.29	-	-	-	2.89
Alpha (%)	-	-	-	-	-
Risk (Annualized)	1 Year	3 Years	5 Years	10 Years	Since Inception
Maximum Drawdown (%)	-4.78	-	-	-	-4.78
Standard Deviation (%)	5.97	-	-	-	5.45
Downside Risk (SSD) (%)	4.30	-	-	-	3.74
MARKET SENSITIVITY (Annualized)	1 Year	3 Years	5 Years	10 Years	Since Inception
Beta	1.00	-	-	-	1.00
REWARD TO RISK (Annualized)	1 Year	3 Years	5 Years	10 Years	Since Inception
Sharpe Ratio	0.56	-	-	-	0.98
Information Ratio	-	-	-	-	-
Tracking Error	3.29	-	-	-	3.11

CONTACT DETAILS

Al Rajhi Capital Head Office, King Fahad Road, P. O. Box 5561, Riyadh 11432, Kingdom of Saudi Arabia. Tel.: 920005856

Email: customerservice@alrajhi-capital.com URL: www.alrajhi-capital.com

