AI Suqia Associations Endowment Fund

Month Ending December 2024

OBJECTIVE

Encouraging voluntary participation in non-profit developmental investment and effective contribution under the concept of social solidarity, to participate in supporting AI Suqia Associations across the Kingdom of Saudi Arabia by developing and investing their assets in the fund to enhance their value and grow its endowed capital, for the best interest of AI Suqia projects in the Kingdom through well drilling, establishing and maintaining of desalination plants, providing potable water and water sources, and

PERFORMANCE (TABLE)

Track Record	1 Year	3 Years	5 Years	10 Years	Since Inception
Positive Performance (Months)	-	-	-	-	2.00
Outperformance Against Benchmark (Months)	-	-	-	-	1.00
Short-term Return (%)	1 Month	3 Months	6 Months	QTD	YTD
Fund	1.90	-0.21	-	-0.21	-
Benchmark	0.86	-0.12	-	-0.12	-
Calendar Returns (%)	2019	2020	2021	2022	2023
Fund	-	-	-	-	-
Benchmark	-	-	-	-	-
Cumulative Returns (%)	1 Year	3 Years	5 Years	10 Years	Since Inception
Fund	-	-	-	-	-0.09
Benchmark	-	-	-	-	0.54
Annualized Returns (%p.a.)	1 Year	3 Years	5 Years	10 Years	Since Inception
Fund	-	-	-	-	-0.28
Benchmark	-	-	-	-	1.65

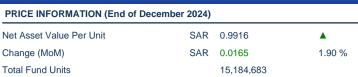
FEATURES

Fund Type	Open Ended Fund	
Fund Domicile	Saudi Arabia	
Risk Level	Moderate	
Inception Date	September 2024	
Inception Price	SAR 1 Per Unit	
Fund Currency	Saudi Riyal	
Benchmark	Composite Index	
Subscription Fee	Nil	
Management Fee	0.40% Annually	
Performance Fee	Nil	
Minimum Subscription	SAR 1	
Minimum Additional Subscription	SAR 1	
Minimum Redemption	SAR -	
Valuation Frequency & Days	Daily - Sunday to Thursday	
Cut-Off Time & Day	Before 5 PM - Prior to Dealing Day	
Announcement & Payment Day	Following the Dealing Day	
Trade Execution	T + 2 (Third Business Day)	
Fund Manager	Al Rajhi Capital	
Custodian	AlBilad Investment Company clientservices@albilad-capital.com	

LATEST AWARDS AND RANKINGS (AS AT 31 December 2024)

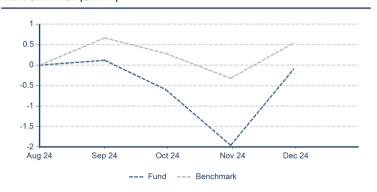




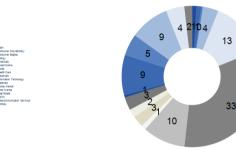


PERFORMANCE (CHART)

Total Net Assets

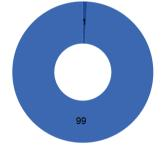


SECTOR BREAKDOWN (%TOTAL NET ASSETS)



GEOGRAPHICAL BREAKDOWN (%Total Net Assets)





STASTICAL ANALYSIS

Performance (Annualized)	1 Year	3 Years	5 Years	10 Years	Since Inception
Excess Returns (%)	-	-	-	-	-1.93
Alpha (%)	-	-	-	-	-
Risk (Annualized)	1 Year	3 Years	5 Years	10 Years	Since Inception
Maximum Drawdown (%)	-2.49	-	-	-	-2.45
Standard Deviation (%)	-	-	-	-	4.89
Downside Risk (SSD) (%)	-	-	-	-	3.04
MARKET SENSITIVITY (Annualized)	1 Year	3 Years	5 Years	10 Years	Since Inception
Beta	-	-	-	-	1.00
REWARD TO RISK (Annualized)	1 Year	3 Years	5 Years	10 Years	Since Inception
Sharpe Ratio	-	-	-	-	-0.16
Information Ratio	-	-	-	-	-
Tracking Error	-	-	-	-	2.81

CONTACT DETAILS

Al Rajhi Capital Head Office, King Fahad Road, P. O. Box 5561, Riyadh 11432, Kingdom of Saudi Arabia. Tel.: 920005856 Email: customerservice@alrajhi-capital.com URL: www.alrajhi-capital.com

DISCLAIMER

Al Rajhi Capital is an Authorized Person under the APR with license number37-07068 granted by the CMA. Past performance is neither an indication nor a guarantee of future returns. The value of units and income from them can go up or down; investors may receive less than what they have originally invested. Additionally, fees charged on funds and currency exchange rates may have additional adverse effects. Investors should consider their individual and financial situation prior to entering into a specific product/fund and should seek advice from investment and legal professionals. Detailed and specific information related to the product is provided in the terms and conditions applicable to the fund which should be read and understood prior to entering into it.

الراجحى المالية Al Rajhi Capital

SAR 15,057,132.11