## Al Rajhi Real Estate Monthly Distributions Fund

## Month Ending December 2024



# Ф

#### **OBJECTIVE**

Al Rajhi Real Estate Monthly Distributions Fund is an open-ended investment fund that aims to distribute income on a monthly basis by investing mainly in real estate traded funds and stocks of real estate management and development sector companies, in addition to debt instruments, money market instruments and other investment funds that comply with the Sharia Supervisory Committee's regulations, including real estate traded funds, real estate funds, traded funds and exchange traded funds.

## PERFORMANCE (TABLE)

Track Record	1 Year	3 Years	5 Years	10 Years	Since Inception
Positive Performance (Months)	9.00	-	-	-	10.00
Outperformance Against Benchmark (Months)	4.00	-	-	-	4.00
Short-term Return (%)	1 Month	3 Months	6 Months	QTD	YTD
Fund	2.52	-4.24	5.99	-4.24	11.10
Benchmark	2.96	-2.85	10.33	-2.85	15.90
Calendar Returns (%)	2019	2020	2021	2022	2023
Fund	-	-	-	-	-
Benchmark	-	-	-	-	-
Cumulative Returns (%)	1 Year	3 Years	5 Years	10 Years	Since Inception
Fund	11.10	-	-	-	11.96
Benchmark	15.90	-	-	-	17.06
Annualized Returns (%p.a.)	1 Year	3 Years	5 Years	10 Years	Since Inception
Fund	11.10	-	-	-	10.67
Benchmark	15.90	-	-	-	15.18

#### **FEATURES**

Fund Type Open Ended Mutual Fund
Fund Domicile Saudi Arabia
Risk Level High
Inception Date December 2023
Inception Price SAR 10 Per Unit

Inception Price SAR 10 Per Unit
Fund Currency Saudi Riyal
Benchmark Composite Index
Subscription Fee 1.00%
Management Fee 1.25% Annually

Performance Fee Nil
Minimum Subscription SAR 10
Minimum Additional Subscription SAR 1
Minimum Redemption SAR 10

Valuation Frequency & Days

Cut-Off Time & Day

Announcement & Payment Day

Trade Execution

Daily - Sunday to Thursday

Before 2 PM - Prior to Dealing Day

Following the Dealing Day

T + 2 (Third Business Day)

Fund Manager Al Rajhi Capital

Custodian AlBilad Investment Company clientservices@albilad-capital.com

## LATEST AWARDS AND RANKINGS (AS AT 31 December 2024)







## DISCLAIMER

Al Rajhi Capital is an Authorized Person under the APR with license number37-07068 granted by the CMA. Past performance is neither an indication nor a guarantee of future returns. The value of units and income from them can go up or down; investors may receive less than what they have originally invested. Additionally, fees charged on funds and currency exchange rates may have additional adverse effects. Investors should consider their individual and financial situation prior to entering into a specific product/fund and should seek advice from investment and legal professionals. Detailed and specific information related to the product is provided in the terms and conditions applicable to the fund which should be read and understood prior to entering into it.

#### PRICE INFORMATION (End of December 2024)

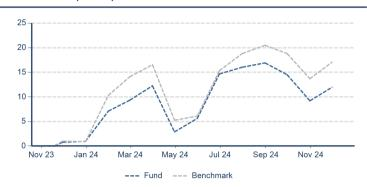
 Net Asset Value Per Unit
 SAR
 10.6616
 ▲

 Change (MoM)
 SAR
 0.2243
 2.52 %

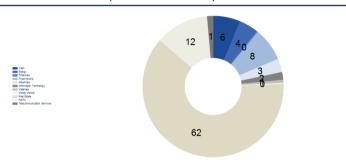
 Total Fund Units
 42,981,132

 Total Net Assets
 SAR
 458,247,638.20

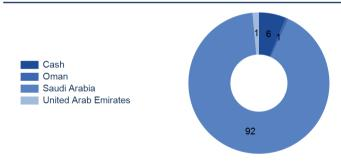
#### PERFORMANCE (CHART)



#### SECTOR BREAKDOWN (%TOTAL NET ASSETS)



### **GEOGRAPHICAL BREAKDOWN (%Total Net Assets)**



## STASTICAL ANALYSIS

Performance (Annualized)	1 Year	3 Years	5 Years	10 Years	Since Inception
Excess Returns (%)	-4.80	-	-	-	-4.51
Alpha (%)	-	-	-	-	-
Risk (Annualized)	1 Year	3 Years	5 Years	10 Years	Since Inception
Maximum Drawdown (%)	-8.73	-	-	-	-8.73
Standard Deviation (%)	14.88	-	-	-	14.88
Downside Risk (SSD) (%)	11.33	-	-	-	10.78
MARKET SENSITIVITY (Annualized)	1 Year	3 Years	5 Years	10 Years	Since Inception
Beta	1.00	-	-	-	1.00
REWARD TO RISK (Annualized)	1 Year	3 Years	5 Years	10 Years	Since Inception
Sharpe Ratio	0.78	-	-	-	0.78
Information Ratio	-	-	-	-	-
Tracking Error	4.75	-	-	-	4.39

#### CONTACT DETAILS

Al Rajhi Capital Head Office, King Fahad Road, P. O. Box 5561, Riyadh 11432, Kingdom of Saudi Arabia. Tel.: 920005856

Email: customerservice@alrajhi-capital.com URL: www.alrajhi-capital.com

