Al Rajhi Large-Cap Fund

Month Ending December 2024

OBJECTIVE

Al Rajhi Large-Cap Fund is an investment fund that aims to achieve long-term capital growth by investing in shares of leading companies listed on Saudi Stock Exchange (Tadawul) across different sectors.

PERFORMANCE (TABLE)

| Track Record | 1 Year | 3 Years | 5 Years | 10 Years | Since Inception |
|--|---------|----------|----------|----------|--------------------|
| Positive Performance (Months) | - | - | - | - | 4.00 |
| Outperformance Against Benchmark (Months) | - | - | - | - | 2.00 |
| Short-term Return (%) | 1 Month | 3 Months | 6 Months | QTD | YTD |
| Fund | 2.72 | -2.38 | - | -2.38 | - |
| Benchmark | 2.89 | 0.09 | - | 0.09 | - |
| Calendar Returns (%) | 2019 | 2020 | 2021 | 2022 | 2023 |
| Fund | - | - | - | - | - |
| Benchmark | - | - | - | - | - |
| Cumulative Returns (%) | 1 Year | 3 Years | 5 Years | 10 Years | Since Inception |
| Fund | - | - | - | - | 2.97 |
| Benchmark | - | - | - | - | 4.18 |
| Annualized Returns (%p.a.) | 1 Year | 3 Years | 5 Years | 10 Years | Since Inception |
| Fund | - | - | - | - | 7.15 |
| Benchmark | - | - | - | - | 10.15 |

FEATURES

| Fund Type | Open Ended Equity Fund | | | |
|---------------------------------|--|--|--|--|
| Fund Domicile | Saudi Arabia | | | |
| Risk Level | High | | | |
| Inception Date | July 2024 | | | |
| Inception Price | SAR 10 Per Unit | | | |
| Fund Currency | Saudi Riyal | | | |
| Benchmark | S&P Saudi Arabia Domestic LargeCap | | | |
| Subscription Fee | 2.00% | | | |
| Management Fee | 1.75% Annually | | | |
| Performance Fee | Nil | | | |
| Minimum Subscription | SAR 10 | | | |
| Minimum Additional Subscription | SAR 1 | | | |
| Minimum Redemption | SAR 10 | | | |
| Valuation Frequency & Days | Daily - Sunday to Thursday | | | |
| Cut-Off Time & Day | Before 2 PM - Prior to Dealing Day | | | |
| Announcement & Payment Day | Following the Dealing Day | | | |
| Trade Execution | T + 2 (Third Business Day) | | | |
| Fund Manager | Al Rajhi Capital | | | |
| Custodian | AlBilad Investment Company clientservices@albilad-capital.com | | | |

LATEST AWARDS AND RANKINGS (AS AT 31 December 2024)







(End of Decembe

SAR 10.2942

Change (MoM) Total Fund Units

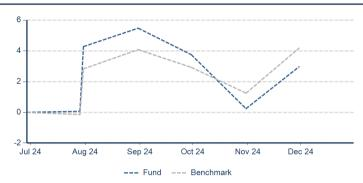
Total Net Assets

Net Asset Value Per Unit

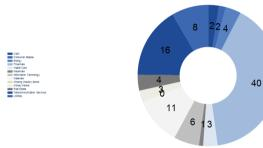
SAR 0.2720 149,564,513

SAR 1,539,647,010.45

PERFORMANCE (CHART)

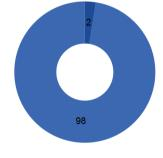


SECTOR BREAKDOWN (%TOTAL NET ASSETS)



GEOGRAPHICAL BREAKDOWN (%Total Net Assets)





STASTICAL ANALYSIS

| Performance (Annualized) | 1 Year | 3 Years | 5 Years | 10 Years | Since Inception |
|------------------------------------|--------|---------|---------|----------|--------------------|
| Excess Returns (%) | - | - | - | - | -3.01 |
| Alpha (%) | - | - | - | - | -7.10 |
| Risk (Annualized) | 1 Year | 3 Years | 5 Years | 10 Years | Since Inception |
| Maximum Drawdown (%) | -4.97 | - | - | - | -4.97 |
| Standard Deviation (%) | - | - | - | - | 9.64 |
| Downside Risk (SSD) (%) | - | - | - | - | 6.95 |
| MARKET SENSITIVITY (Annualized) | 1 Year | 3 Years | 5 Years | 10 Years | Since Inception |
| Beta | - | - | - | - | 1.41 |
| REWARD TO RISK (Annualized) | 1 Year | 3 Years | 5 Years | 10 Years | Since Inception |
| Sharpe Ratio | - | - | - | - | 0.76 |
| Information Ratio | - | - | - | - | -0.94 |
| Tracking Error | - | - | - | - | 3.38 |

CONTACT DETAILS

Al Rajhi Capital Head Office, King Fahad Road, P. O. Box 5561, Riyadh 11432, Kingdom of Saudi Arabia. Tel.: 920005856 Email: customerservice@alrajhi-capital.com URL: www.alrajhi-capital.com



Al Rajhi Capital is an Authorized Person under the APR with license number37-07068 granted by the CMA. Past performance is neither an indication nor a guarantee of future returns. The value of units and income from them can go up or down; investors may receive less than what they have originally invested. Additionally, fees charged on funds and currency exchange rates may have additional adverse effects. Investors should consider their individual and financial situation prior to entering into a specific product/fund and should seek advice from investment and legal professionals. Detailed and specific information related to the product is provided in the terms and conditions applicable to the fund which should be read and understood prior to entering into it.



2.72 %